ELSTER® QUANTOMETER QA / QAE

Turbine Flow Meters for non-fiscal applications with mechanial (QA) or electronic meter index (QAe)

APPLICATIONS

Medium: Natural gas, Air, Methane, Nitrogen, other non-corrosive gases Verticals: Heavy and Light Industry, Petrochemicals, Steel, Power, Minerals, Heating Function: In-plant Allocation Metering, Volume Input for Controls, Consumption Monitoring for Burners, Boilers, Furnaces etc.

BRIEF INFORMATION

Honeywell Elster Quantometers are highly reliable turbine gas meters, which are used in many industrial applications to determine the actual flow rate as well as consumption over a period of time fulfilling requirements of industrial, non-fiscal metering. For fiscal applications Honeywell offers fiscally approved meters e.g. TRZ2 turbine meter and the RABO rotary gas meter.

Operating principle

The gas flowing through the meter sets a turbine wheel in motion. The number of revolutions of the wheel is proportional to the volume that has passed through the meter. The volume is registered by either a mechanical (QA) or an electronic (QAe) totalizer in the meter index.

Self-lubricating bearings ensure that the meter operates without the need for any regular maintenance. The metering principle is proven over decades also in fiscal applications. Design, materials and assembly process meet the highest standards.

The need for metering

Energy efficiency is a key metric in almost every company today. Quantometers are used to meter the consumption of boilers, heaters, furnaces and other major consumers in any industrial or commercial plant. By knowing the exact consumption data production and heating processes can be controlled more precisely and overall energy efficiency can be improved significantly. Data from quantometers is also used for internal cost allocation between cost centers.

Installation requirements

Honeywell recommends 3DN of straight upstream piping for accurate metering as well as 2DN outlet in the same nominal size as the meter.

A filter must be installed upstream of the meter if particles e.g. rust are expected in the gas flow to ensure long lifetime of the instrument.

The meters can be installed in horizontal or vertical position. The exact flow direction is defined during the ordering process.

INTERFACES/OUTPUTS

QA:	QAE:		
Reed Switch (E1)	Namur (E200) acc. DIN EN 50227		
Namur (E200) acc. DIN EN 50227	Optical Interface (ZVEI- compatible) acc. EN 1434-3		
	M-BUS interface (40V DC) acc. EN 1434-3		
	M-BUS interface (40V DC) acc. EN 1434-3		



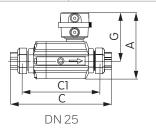
FE ATURES & BENEFIT S

- Compact Dimensions
- Meter sizes QA/e 10 QA/e 1000
- Flow ranges 1.6 –1600 m3/h
- Measuring range up to 1:20
- Meter size DN25 to DN 150
- Meter body material: Aluminum
- Temperature range:
- QA: -10°C to +60°C
- QAe: 0°C to +50°C
- Maintenance-free
- Protection class IP52 (QA), IP44 (QAe)
- Index: 7-digits
- QAe LCD display showing:
- Totalized actual volume
- Current flow rate
- Main daily values
- Back-flow volume
- High metering accuracy
- Approvals: DVGW, ATEX, PED



Elster Quantometer QA / QAe Technical Specifications

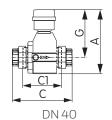
Technical d	ata							
			Max. working pressure Accuracy			Pulse values [imp/m ³]		
Nominal Size	Туре	Measuring range [m ³ /h]	Air, inert gases	Flammable gases e.g. natural gas	20% to 100% Qmax	10% to 20% of Qmax	LF output (E1)	MF outpu (E200)
DN 25/1"	10	1.6-16			+/-1.5%	+/-6%	10	500
DN 25/1"	16	2 - 25				+/-4%		
DN 25/1"	25	2.5 - 40	16 bar	4 bar				
DN 25/1"	40	3.3 - 65						
DN 40 / 1.5"	40	5 - 65]					250
DN 50/2"	65	6 - 100						250
DN 80 / 3"	100	10-160	_					
DN 80 / 3"	160	13-250					1	187.5
DN 80 / 3"	250	20-400		16 bar (PN16)				
DN 100/4"	250	20 - 400	_					
DN 100/4"	400	32 - 650	20 bar (ANSI 150)					101.3
DN150/6"	400	32 - 650						
DN150/6"	650	50-1000						
DN150/6"	1000	80-1600						
Weights and	d Dimen	sions						
Nominal Size		Dimensions in [mm]			Weight in [kg]			
		Α	С	C1	G	net	incl. Bolts, nuts, packing	
DN 25/1" 159		159	240 185 115		2.1	2.6		
DN 40 / 1.5" 202		202	190 126.5		150	2.5	3.4	
DN 50 / 2" 202		60	-	150	1.6	2.7		
DN 80 / 3" 225		120 -		150	4.5	7.5		



_

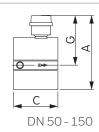
150

180



165

190



10.0

18.0

Pulsers

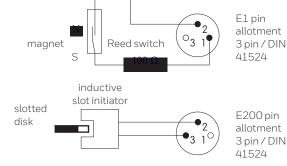
245

300

QALF pulser E1

QA/QAe

MF pulser E200



Voltage: E1 pin allotment Current: 3 pin / DIN 41524 Capacity: Resistance: $Rv = 100 \Omega \pm 20\%$

Characteristics of switch version E200 pin according to DIN EN 50227 (Namur): allotment

6.5

11.2

Standard voltage: Un = 8 V DC

Umax = 24 V

lmax = 50 mA

Pmax = 0,25 W

Internal resistance: $Ri = 1 k \Omega$

Current consumption: active area free l≥2,1 mA active area covered l≤1,2 mA

> THE URE IS WHAT WE **MAKE IT**

Honeywell

	D	C - I - + +
Honeywell	Process	Solutions

DN 100/4"

DN 150/6"

Germany

Elster GmbH Steinern Str. 19-21 55252 Mainz-Kastel T+4961346050 F+49 6134 605 223 www.elster-instromet.com customerfirst@honeywell.com

USA

Honeywell Process Solutions 1250 West Sam Houston Parkway South Houston TX 77042 www.honeywellprocess.com

BR-16-08-US | V1 | 05/21 © 2021 Honeywell International Inc.