

# Pressure-Relief Cartridge Valve, Size 10

Q<sub>max</sub> = 140 l/min, p<sub>max</sub> = 350 bar Poppet pilot stage, spool-type main stage Series DVPA-2...



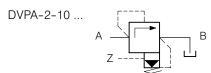
- Pilot oil drained internally to port B with remote control port Z
- Interchangeable with DVP-2-10 ...
- Very stable in operation
- Improved pressure-setting resolution
- · Very tolerant of over-tightening in cavity
- BUCHER cavity type DD

#### 1. Description

Series DVPA-2-10... cartridges are 2-stage pressure relief valves with a positive seat pilot stage and spool-type main stage. When the pilot stage is active (main stage relieving), pilot oil is internally drained to port B. Any pressure in port B is additive to the spring pressure setting, therefore port B should preferably be connected to tank. By connecting a separate pressure control valve (eg. type DPA-3) or directional control valve (eg. type WR22...) to the remote control port Z, the cartridge can be controlled or vented from a dis-

tant location. Thoroughly oil or grease external seals before inserting the cartridge in a DD cavity. The cartridge can be tightened with a 27 A/F OE spanner (note the recommended tightening torque). Form tools are available for sale or hire, should customers wish to machine cavities in their own control blocks. The BUCHERline- and manifold-mounting body type DD-12 can be used where the application requires a line mounting valve.

#### 2. Symbols



#### 3. Characteristics

Туре		pressure relief cartridge valve
Design		poppet pilot stage, spool main stage
		with remote control port Z
Mounting method		screw-in cartridge (M24 x 1,5)
Size		10 mm nominal size, BUCHER cavity type DD
Mass	kg	0,23
Mounting attitude		unrestricted
Flow direction		A ⇒ B, see symbol
Operating pressure	bar	350 max. in A, B and Z
Adjustment ranges,	bar	pressure range N = 10 350
see performance curves		pressure range M = 10 210
		pressure range L = 10 65
Flow rate Q max.	l/min	1 140 max. see performance characteristics
Fluids		Hydraulic oils HL and HLP to DIN 51 524
		other fluids - contact BUCHER
Fluid temperature range	°C	-25 +80
Viscosity range	cSt	10 650 mm <sup>2</sup> /s, recommended 15 3 250 mm <sup>2</sup> /s
Minimum fluid cleanliness		20/18/15 to ISO 4406 : 1999

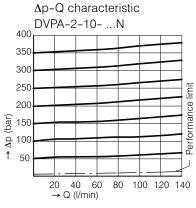
Reference: 400-P-280111-EN-01

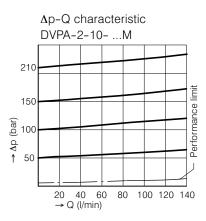
Issue: 03.2017 1/4

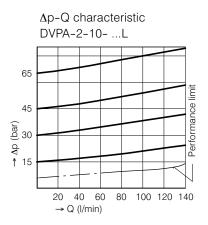


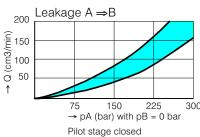
#### 4. Performance characteristics

Oil viscosity 36 cSt





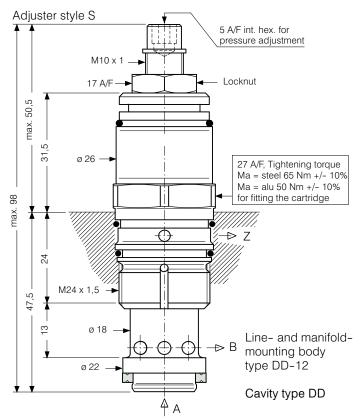




Rate of pressure change when turning the adjusting screw

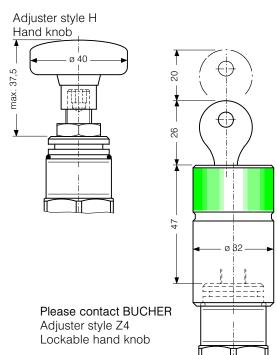
DVPA-2-10N: 1 turn ≘	approx. 65 bar
DVPA-2-10M: 1 turn <u></u>	approx. 38 bar
DVPA-2-10L: 1 turn ≘	approx. 13 bar

#### 5. Dimensions



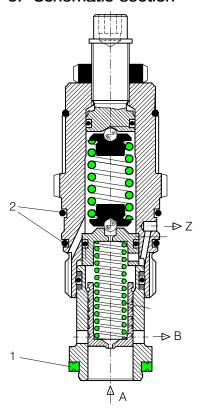
#### Adjuster styles / OPTIONAL

Cartridges can also be supplied with adjuster styles H and Z4 (see model code key)





#### 6. Schematic section



Seal kit no. DS-216-N, comprising:

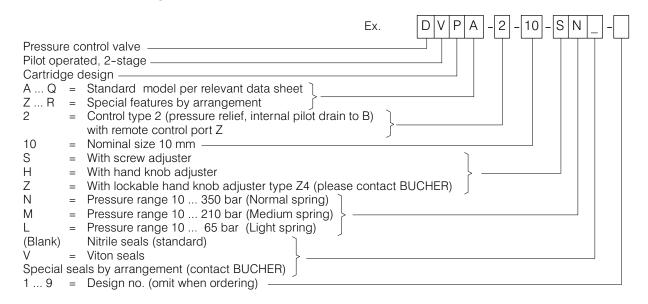
Itm.	Qty.	Description	Size
1	1	Sealing ring	Ø 22,1 / 16,5 x 2,5
2	2	O-ring no. 020	Ø 21,95 x 1,78 N90

#### 7. Installation and servicing

All installation and servicing must be carried out with care, and by qualified personnel only. Use the correct tightening torque when fitting the cartridge. When changing seals, the

new seals must be thoroughly oiled or greased before they are fitted.

### 8. Model code key





#### 9. Related data sheets

New no.	
400-P-740111-EN	BUCHER Line- and manifold-mounting body type DD-12 (G 1/2")
400-P-040011-EN	The Form tool hire programme
400-P-060121-EN	BUCHER cavity type DD
	400-P-740111-EN 400-P-040011-EN

## info.ch@bucherhydraulics.com

www.bucherhydraulics.com

© 2017 by Bucher Hydraulics AG Frutigen, CH-3714 Frutigen

Data is provided for the purpose of product description only, and must not be construed as warranted characteristics in the legal sense. The information does not relieve users from the duty of conducting their own evaluations and tests. Because the products are subject to continual improvement, we reserve the right to amend the product specifications contained in this catalogue.

Classification: 450300.305.320.355