
Limit-value switch for temperature, input NTC thermistor

- Straightforward application
- Suitable for severe operating conditions
- Compact construction
- Limit value freely adjustable by drum scale
- Anti-tamper seal for drum scale
- Meet high EMC-requirements
 C E requirements
- Volt-free output as change over switch contact
- · Open-circuit or closed-circuit variants available
- · Short circuit monitoring of input signal
- Broken-wire monitoring of input signal
- Operating characteristics displayed by integrated LEDs
- · Flame-inhibiting and self-extinguishing body
- Suitable temperature sensors are available (NORIS sensors TH.1, TH.2)



VERITAS

Germanischer Lloyd

Limit-value switches of series 5

Limit value switches of the series 5 are designed to monitor and process electric measured variables.

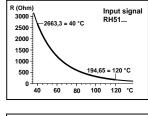
Working principle: When the actual value of the measuring signal supplied reaches the setpoint, the built-in relay will operate. The switching status of the relay contact may, for instance, be monitored or individually processed by a machine controller.

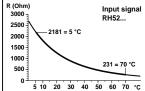
General notes on Type RH5..

Description RH5..

The Type RH5.. is designed for the temperature monitoring with NTC (negative temperature coefficient) thermistors whose resistance decreases as the temperature is increased. Basically, any NTC-ther-

mistor sensor can be used that possesses a characteristic that fits the limit-value switch. The use of NORIS sensors is recommended because they are matched to the limit-value switches. Settings of the limit value are made at the short top side of the switch by means of a drum scale. The scale is graduated in degrees Celsius to suit the specific measuring range of 40 ... 120 °C or 5 ... 70 °C. Any value on the drum scale can be selected as the limit value.





Monitoring for short circuit and circuit integrity

The RH5.. type series comes equipped for monitoring sensors for short circuits and integrity. In the event of a short circuit, the maximum limit value is exceeded, causing the relay output to oper-

ate, the red LED lights up just like when the limit value is exceeded in regular operation.

In the case of a wire break occurring in the sensor, the maximum value of the sensor signal will be exceeded, causing the relay output to operate and the red LED to light up. To identify sensor failure, the green LED will be flashing to signal a broken-wire condition.

Volt-free relay contact, closed-circuit or open-circuit version

A volt-free relay contact is provided as a change over switch contact for outputting and further processing. In addition, there is a choice between closed-circuit and open-circuit devices.

In the case of closed-circuit devices, the output relay is pulled up in the normal state of operation with the supply voltage applied. It drops off upon the limit-value being exceeded or if the supply voltage fails.

In the open-circuit variant, the output relay pulls up when the limit-value is exceeded with the supply voltage applied. Failure of the voltage will not result in any switching function below the limit value.

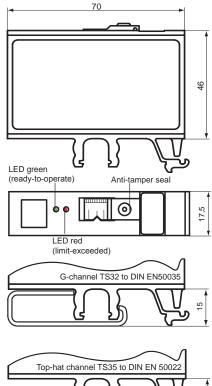
Technical Data

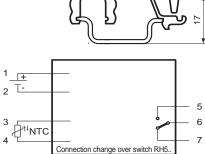
Series RH5				
Supply voltage	U_= 18 32 V/DC, U_= 24 V/DC			
Ripple	< 20% U ₂			
Reverse voltage protection	Integrated			
Overvoltage	2.5 times U _p up to 2 ms			
Voltage drops	100% up to 10 ms			
Power consumption	Approx. 40 mA (24 V/DC)			
Input signal	NORIS NTC thermistor TH.1, TH.2			
Input signal	< 7 mA			
	< / mA Volt-free change over switch contact, closed circuit or open			
Output contact	circuit			
Maximal switching capacity	30 W (1 A at 30 V/DC; 0.5 A at 60 V/DC) 40 W (0.2 A at 220 V/AC)			
Limit value	Adjustable on tamper-proof drum scale between 5 70 °C for RH52, 40 120 °C for RH51			
Reproducibility	< +/- 0.2%			
Linearity of scale	< +/- 1.5%			
Hysteresis	Approx. 1.5%			
Sensor monitoring	Short-circuit at R _i > 36 kΩ			
Error class	IEC51-1 1.5%			
Temperature sensitivity	< +/- 0.1% je 10 °K			
Voltage sensitivity	< +/- 0.1% for 10% change in supply voltage			
Measuring suppression	Approx. 2 s after turning on the supply voltage			
Vibration resistance	IEC60068-T2-6 15g increased strain, characteristic 2 (10100 Hz)			
Shock resistance (impact)	DIN IEC60068-T2-27 300 m/s ² with 18 ms dwell time			
Climatic test	IEC60068-T2-30			
Operating temperature	-20 °C +70 °C			
Storage temperature	-45 °C +85 °C			
Humidity	RH 96% maximum			
ESD	IEC61000-4-2 +/- 8 kV			
Electromagnetic field	IEC61000-4-3 10 V/m f=10 kHz 2000 MHz, 80% AM @ 1 kHz 10 V/m f=900 +/- 5 MHz, 50% AM @ 200 Hz 10 V/m f=1800 MHz +/- 5 MHz, 50% AM @ 200 Hz			
Burst	IEC61000-4-4 +/- 2 kV supply +/- 1 kV sensor			
Surge	IEC61000-4-5 sym. +/- 1 kV (R _i =2 Ω) asym. +/- 2 KV (R _i =2 Ω)			
HF-susceptibility	IEC61000-4-6 3 V _{pp} 80% AM @ 1 kHz f=0.01 100 MHz			
LF- susceptibility	IEC60553 3 V _{pp} 0.05 10 kHz			
Interference field intensity	Basis CISPR 16-1, 16-2 reduced characteristic			
Connection	DIN46244 flat connector, gold-plated A6.3 x 0.8			
Protection class	DIN EN60529 Body IP20, terminals IP00			
Mounting	Snap-fit on top-hat channel or G-channel			
Installed position	Any			
Body material	Thermoplastic polyester, green, fire protection class V0			
Weight	55 g			
Applied standards	CE requirements complied with, DIN EN 61000-6-2, DIN EN 61000-6-4, DIN EN 50155, approved by GL, BV, LR, DNV			

Type key / variants

Input range:	40 120 °C	5 70 °C					
Change over switch contact in closed current	RH51	RH52					
Change over switch contact in open-circuit current	RH51-A	RH52-A					
R Limit-value switch							
Input signal							
H NTC resistance	H NTC resistance						
Type series							
5 Type 5	5 Type 5						
Input range	Input range						
	40 120 °C = 2663,3 194,65 Ω (NORIS temperature sensors TH.1)						
	2 5 70 °C = 2181 231 Ω (NORIS temperature sensors TH.2)						
Varian	Variants						
Οι	utput contact as change over switch contact in closed current						
- A Ou	utput contact as change over switch contact in open-circuit current						
R H 5 1 - A (RH	51-A) order example						

Other Data





Relay position

	RH5A	RH5A	RH5	RH5
Terminal	6/7	5/6	6/7	5/6
R < limit value	x	-	-	x
R > limit value	-	x	x	-
Broken-wire in sensor circle	-	x	x	-
Short circuit in sensor circle	-	x	x	-

x = contact closed - = contact open

The red LED is illuminated, if the limit value is exceeded



NORIS Automation GmbH Muggenhofer Strasse 95 90429 Nuremberg Germany

Tel.: +49 911 3201-220 Fax: +49 911 3201-150 sales@noris-group.com www.noris-group.com