

Noncontact Temperature Measurement for Industrial Applications & OEMs





sales@GlobalTestSupply.com



Raytek-Direct.com

1.888.610.7664

CM Highlights

- Scaleable 0-5 V, type J or K output
- Wide -20°C to 500°C (-4°F to 932°F) temperature range
- Rugged IP 65 (NEMA-4) stainless steel housing
- Rugged 13:1 optics at 90% energy
- 150 mSec (95%) response time
- Alarm output
- Sensor status/self diagnostic indicator LED
- RS232 digital communications for sensor set-up and monitoring
- Adjustable signal processing
- DataTemp[®] Multidrop software compatible
- Accessories for air purging and lens protection

The Raytek[®] CM sensor provides the advantages of infrared temperature measurement in a powerful, compact, integrated sensor. Designed for easy integration, the CM sensor can easily replace traditional contact probes with a J-type or K-type thermocouple output, or with a user scaleable 0-5 volt output, if your application is susceptible to noise.

The CM sensor is designed to measure target temperatures ranging from -20°C to 500°C (-4°F to 932°F). The CM's onboard electronics are protected by a rugged IP 65 (NEMA-4) stainless steel housing, allowing the sensor to function in ambient temperatures to 70°C (160°F) without cooling.

Although small in size, the CM is loaded with advanced features. An RS232 digital interface allows the user to configure all programmable sensor variables with the powerful DataTemp Multidrop software included with each sensor. These include a 24 volt DC alarm output triggered by target temperature or head ambient temperature, peak hold, valley hold or variable averaging signal processing, adjustable target emissivity settings and adjustable window transmissivity setting. The built-in sensor health LED provides a convenient on-line indicator of the sensor's operating status and aids in troubleshooting initial sensor set up.

Compact. Powerful. Easy to install. Affordable. The Raytek CM sensor is the ideal solution for both OEM and end-user

sales@GlobalTestSupply.com

Measurement Specifications

Temperature Range	-20°C to 500°C (-4°F to 932°F)
Accuracy (mV)	\pm 1.5% of reading or \pm 2°C, whichever is greater 1,2
Accuracy (t/c)	\pm 1.5% of reading or \pm 4°C, whichever is greater^1,2,3
Spectral Response	8 to 14 microns
System Repeatability	\pm 0.5% of reading or \pm 2°C, whichever is greater
Temperature Resolution	0.1°C
Response Time (95%)	150 mSec
Emissivity	0.10 to 1.10 (adjustable)
Transmissivity	0.10 to 1.00 (adjustable)
Signal Processing	Peak hold, valley hold, variable averaging
Self diagnostics/sensor status	Normal operation, alarm, out of range, unstable, sensor fault
Bore-Sight tolerance ⁴	3º @ focal point

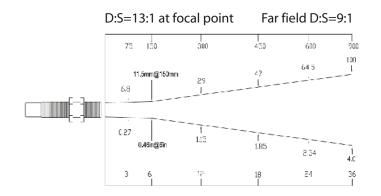
¹ Accuracy from -20 to 0°C is ±3.5°C

 2 Accuracy and resolution specifications are valid for ambient temperature 23°C \pm 5°C, e = 1.0 calibration geometry

 3 Accuracy measured on the 0-5 VDC output or RS232 for t/c models is ± 1.5% of reading or ± 2°C, whichever is greater

⁴ Typical values measured at focal distance

Nominal Optical Specifications



D:S is the optical resolution expressed as a ratio of the distance to the target spot divided by the diameter of the spot.

Nominal spot size based on 90% energy.

13.911.025

Raytek-Direct.com 1.888.610.7664



Electrical Specifications

Analog Outputs	Model specific Type J, Type K or scaleable 0-5V voltage output
Cable Length	1m (3.3 ft) standard 3m (9.8 ft) cables optional
Thermocouple Output Impedance	100 ohms
Voltage Output Minimum Load Impedance	50K ohms
Power Supply	12-24 VDC ±20% @ 10mA
Digital Output ⁵	Two-way RS232 digital output
Alarm Output ⁵	Transistor, 24VDC ±20% <20mA

⁵ Digital output and alarm output share a common wire. User selects either alarm output or RS232 communication via Datatemp Multidrop software.

Sensor Specifications

Environmental Rating	IP 65 (NEMA-4)
Ambient Temperature Range	0°C to 70°C (32°F to 160°F)
Cable Temperature Range	-30°C to 105°C (-22°F to 220°F)
Storage Temperature	-20°C to 85°C (-4°F to 185°F)
Relative Humidity	10 to 95%, non-condensing
Shock	IEC 68-2-27 (MIL STD 810D) 50 g's, 11 mSec, any axis
Vibration	IEC 68-2-27 (MIL STD 810D) 3 g's, any axis, 11–200 Hz
Weight	1m cable model: 145 g (5.1 oz)

Accessories Options

Each CM sensor includes two mounting nuts, 1m (3.3ft.) of cable, and a quick start guide. 3m (9.8ft) cables are also available.

Adjustable or fixed mounting bracket for sensing head (XXXCIADJB or XXXCIACFB)





Air purge jacket to keep lens or right angle mirror clean (XXXCMAP or XXXCMAPM for metric version)

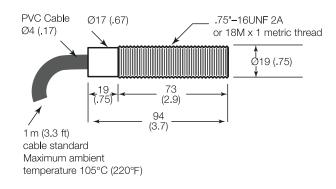
Protective lens covering (XXXCMACPW or XXXCMACPWM)





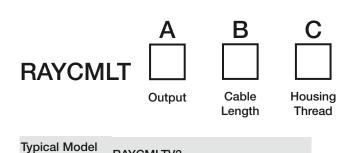
Right angle mirror to ease installation into tight locations (XXXCMACRA or XXXCMACRAM)

Sensor Dimensions



Raytek-Direct.com

1.888.610.7664

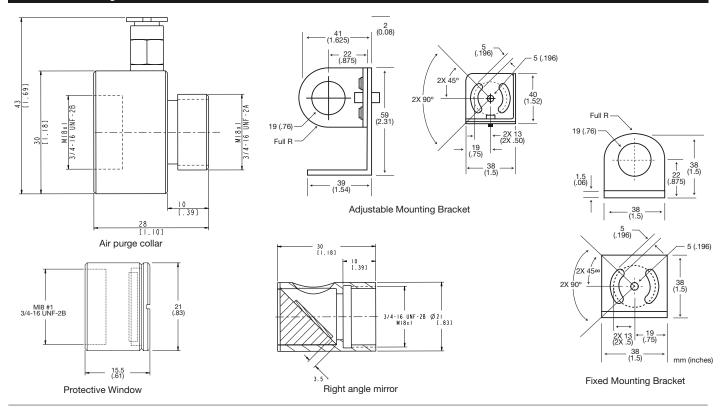


Model	Description
RAYCMLT	Raytek infrared temperature sensor
Code A	Output
J	Type J Thermocouple Output
K	Type K Thermocouple Output
V	Voltage Output (Linear, scaleable from 0-5V)
Code B	Cable Length
Code B	Cable Length 1M (3.3ft) Cable
Code B	0
	1M (3.3ft) Cable
3	1M (3.3ft) Cable 3M (9.8ft) Cable

Accessory Dimensions

RAYCMLTV3

Number



The Worldwide Leader in Noncontact Temperature Measurement

Raytek-Direct.com

Raytek Corporation

Worldwide Headquarters Santa Cruz, CA USA

Tel: 1 800 227 8074 (USA and Canada, only) 1 831 458 3900 solutions@raytek.com

European Headquarters

Berlin, Germany Tel: 49 30 4 78 00 80 raytek@raytek.de

80 Tel: 0800 888 244 info@raytek.fr

France

China Headquarters Beijing, China Tel: 8610 6438 4691 info@raytek.com.cn

To find a Raytek office near you, please visit www.raytek.com

Worldwide Service

Raytek offers services, including repair and calibration. For more information, contact your local office or e-mail support@raytek.com





sales@GlobalTestSupply.com

United Kingdom Tel: +44 1908 630 800 *ukinfo@raytek.com*

> nqa. ISO 9001 Registered

www.raytek.com



1.888.610.7664