

### **DALI USB**

PC interface module for DALI systems

### **Product description**

- Interface module from USB to a DALI system
- For connecting Tridonic software tools
- Addressing, programming and parametrising DALI installations and Tridonic devices
- Power supply via DALI line and USB interface
- 5-year guarantee









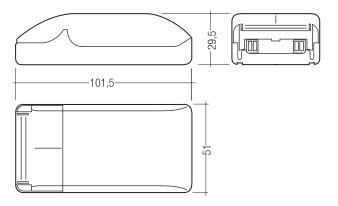


### **DALI USB**

PC interface module for DALI systems

## Technical data

Supply via	DALI cable and USB interface	
Current draw	6 mA from DALI	
Input	1 USB (Personal Computer)	
Output	DALI	
Ambient temperature ta	0 +50 °C	
Type of protection	IP20	



# Ordering data

Туре	Article number	Packaging, carton
DALI USB	24138923	50 pc(s).

### 1. Standards

#### 1.1 DALI standard

The DALI USB is designed to control control gear with DALI standard IEC 60929 (DALI V0) and IEC 62386 (DALI V1).

#### 1.2 Glow-wire test

according to EN 60598-1 passed.

### 2. Common

The interface module DALI USB is used to connect Personal Computers directly to the DALI network.

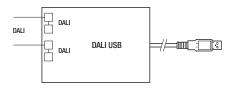
This means that complex DALI lighting control solutions can be easily addressed and programmed and that the parameters of the ballasts can be changed.

#### Attentior

The DALI USB cannot be used together with winDIM.

### 3. Installation

### 3.1 Connection diagram



### Note


The connection to the DALI-line is polarity free. 230 V on the DALI-line can destroy DALI USB!

### 3.3 Wiring type and cross section


The wiring can be in stranded wires with ferrules or solid. For perfect function of the cage clamp terminals the strip length should be  $4-5\,\mathrm{mm}$  for the input terminal.

The max. torque at the clamping screw (M3) is 0.2 Nm.

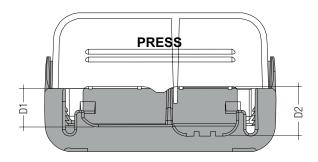
### Side D2



### Side D1



To get a proper working strain relief it is recommended that the cable jacket diameter of the side D2 is 2 mm bigger than the diameter of the side D1. (This can vary if the used cable jacket material varies from side D2 to D1 in pinching property).



### 4. Miscellaneous

### 4.1 Additional information

Additional technical information at  $\underline{www.tridonic.com} \rightarrow \mathsf{Technical}$  Data

Guarantee conditions at  $\underline{www.tridonic.com} \rightarrow Services$ 

Life-time declarations are informative and represent no warranty claim. No warranty if device was opened.

## 3.2 Wiring

